• AMPHIBIOUS • ALL SEASON • ALL TERRAIN • SIX PASSENGERS



The Most Versatile Off-Road Vehicles in the World



EXTREME TERRAIN VEHICLE SOLUTIONS



ARGO is built to outperform in extreme, challenging terrains.

ARGO is dedicated to freedom and independence. Begin your next adventure with the amphibious, all season, all-wheel drive, off-road ARGO. Go wherever your dreams lead you – through virtually any terrain, over hills, water, ice and snow. Unsurpassed in versatility and reliability, the ARGO carries you, your friends and supplies to those far away and remote locations. With ARGO, go ahead and dare to dream.



NEW dual beadlock system provides added suspension with very low ground pressure for a smoother, more comfortable ride on rough terrain.



Ride-friendly seating features upgraded cushions and backrest with refined stitching and custom embossing of the ARGO logo.



Stand out with ARGO's new Orange color – ideal for first responders and EMS personnel.



The new entry step on all models makes getting in and out of the vehicle easier than ever. (Not applicable to 8x8 XT Models)



The new 12V / USB Power Outlet allows riders to charge phones, play digital media and utilize their GPS.



ARGO has launched a new Olive Gray color scheme to give riders more choice than ever before.

Optional Extras: Chain lubrication system to reduce maintenance. High torque transmission for better performance in extreme terrains.

Outdoor enthusiasts from hunters and fishermen to cottagers and resort owners all agree... ARGO is the best way to go!

Why ARGO?

ARGO GOES WHERE OTHERS CAN'T FOLLOW

- Exceptional mobility & strong construction
- Low ground pressure and traction to traverse all types of terrain from rock to muskeg to deep snow and ice
- Fully amphibious and can swim or ford water barriers without any special vehicle preparation – transport up to 4 passengers at a speed of up to 3 mph (5 kph)
- Integral skid plate & high ground clearance prevents bottoming out or hanging up on terrain obstacles

ARGO OFFERS UNMATCHED SAFETY ON LAND AND WATER

- Low center of gravity provides sure footing while climbing grades, going over rocks and crossing challenging terrain; allows 9" (225 mm) of ground clearance at center of vehicle
- · Excellent stability on water

ARGO OFFERS "GREEN" MOBILITY

- Treads lightly and leaves no toxic traces behind
- Can cross the most fragile terrain with minimal impact on vegetation and substrates
- Engine and mechanical fluids are fully contained

ARGO OFFERS VERSATILITY AND DURABILITY

- You get more value from an ARGO because you can do more with it – ARGO combines many of the advantages you get from a snowmobile, 4x4 ATV, 6x6 UTV and a small boat
- ARGO's exceptional terrain capabilities and high altitude performance extends the range of places and seasons where vehicles can operate

NEW Dual Beadlock System Offers Greater Ride Comfort

ARGO's revolutionary dual beadlock system increases vehicle suspension which results in a smoother, more comfortable ride in challenging conditions. This new system also allows users to operate with tire pressure as low as 1 PSI. The beadlock upgrade has a number of rider friendly benefits including:

- · Reduced shock loading to the vehicle in demanding environments
- · Increased speed over rough terrain
- Safe operation even with a fully deflated tire, decreasing the need to change flat tires in the field
- Reduced driver fatigue increases productivity while on the job
- Reversible rims simplify track installation wheel spacers
- are no longer required30% stronger axles which increases the power and durability of the vehicle

NEW State-of-the-Art, Anti-Corrosion Paint System

ARGO has partnered with Henkel, a leading worldwide manufacturer of functional coatings to provide Bonderite[®] anti-corrosion paint solutions on all new vehicles. This cutting-edge, waterborne system provides uniform coverage on all metal parts, even in difficult-to-reach areas and meets all stringent environmental requirements. Additional anti-corrosion initiatives have also been implemented to further enhance and increase the longevity of your new ARGO.



Seat belts must be worn by all occupants if a ROPS is installed however, they must be unfastened before water entry. For safety, we recommend wearing approved helmets and eye protection. When operating in water, always wear approved Personal Floatation Devices. Always remain seated while in the ARGO.



ENVIRONMENTAL IMPACT: From the unique tread pattern of the tires to the low ground pressure, every ARGO model is designed to minimize its environmental footprint.



ARGO vehicles go from land to water without vehicle preparation!



The all season, all terrain ARGO provides safe transport across ice and snow.



Jim and Eva Shockey - world renowned hunters rely on ARGO vehicles. www.jimshockey.com



ARGO vehicles operate in deep snow and offer space for 4-6 passengers plus gear.



ARGO gets the work done around your home, cottage, farm or woodlot.

The rugged ARGO can tow, carry a load, and allows you to work in areas and terrain that are inaccessible. The ARGO is the perfect multi-passenger vehicle for wilderness exploration, scenic tours, photo safaris and everything in-between. Outfitters, lodges and ecotour operators can offer their customers a unique and reliable outdoor experience. The ARGO is also a proven performer for Public Sector, Utilities and Resource Management.



Tour operators, hunt clubs and outfitters use the reliable ARGO to go where others can't follow.



The all terrain ARGO 8x8 transports personnel and equipment to remote accident sites and can evacuate the injured.



An ARGO equipped with a plow can be used to clear snow and perform additional tasks around the farm.



The ARGO can safely cross ponds or small streams with up to 4 passengers.



Property owners and hobby farmers enjoy the ARGO all year round - and the ARGO can pull a trailer weighing up to 2,000 lb. (907 kg)



The ARGO provides safe and economical transportation for personnel and equipment.

EXTREME TERRAIN VEHICLE SOLUTIONS . PERSONAL UTILITY VEHICLES



For complete information on the ARGO Scout 6x6 visit our website at www.ARGOxtv.com/argo-scout-6x6

For all vehicle configurations, rubber tracks are available for better traction in soft terrain or snow.

that the ARGO SCOUT 6x6 will get you to your prime spots and back.



This 8-wheel drive amphibious off-road vehicle is powered by a 4-stroke OHV V-Twin liquid cooled 748cc, 30 hp (22 kW) Kohler Aegis LH 775 engine with electronic fuel injection. It has a load capacity of up to 1,150 lb. (522 kg) on land or 1,000 lb. (454 kg) on water, can transport 6 passengers on land, 4 on water and features a towing capacity of 1,800 lb. (816 kg).

Optional suspension seats available

Overview

The ultimate machine for those who don't like compromise solutions! This ARGO has it all – a powerful yet quiet, liquid cooled, fuel injected engine, efficient ADMIRAL steering transmission and large 25" (635 mm) wheels combine to give this machine great top speed handling and best-in-class extreme terrain capability while carrying its full payload. It is equally well-suited for hard work and hard play.

Features

- Innovative triple-differential ADMIRAL
- transmission with independent steering brakes • Optional high torque transmission for extreme
- terrain performance

 Increased steering efficiency for more
- and constant power to the wheelsElectronic Fuel Injection provides:
- Increased fuel efficiency
- Reliable cold weather starting
- Improved high altitude performance
- On-board diagnostics
- · Large rear cargo capacity
- Long wheel base for increased ride comfort over rough terrain
- · Large triple-sealed outer axle bearings
- · Front and rear bearing extensions
- · 8-wheel traction with low centre of gravity for extra stability
- Electronic ignition
- · Self-adjusting hydraulic brakes with vented discs
- Low emissions

NEW Ride friendly seats, USB Power Outlet, Entry Step





This Special Edition 8-wheel drive amphibious off-road vehicle is powered by a 4-stroke OHV V-Twin liquid cooled 748cc, 30 hp (22 kW) Kohler Aegis LH775 engine with fuel injection. It has a load capacity of up to 1,000 lb. (454) kg on land or 850 lb. (386 kg) on water, can transport 6 passengers on land, 4 on water and features a towing capacity of 1,800 lb. (816 kg).

Overview

This top-of-the-line extreme terrain vehicle features a powerful yet quiet, liquid cooled, fuel injected engine, efficient ADMIRAL steering transmission and large 25" ARGO wheels. This exciting machine easily navigates in thick mud, flooded areas or water while carrying or hauling all the equipment and gear you need.

Special Features

- 3-way adjustable suspension seating with rear grab handles
- High / low beam headlights
 Front-mounted horn
- Signal / side marker lamps
- Side view mirror
- 7-pin electrical trailer connection Entry step
- Heavy duty alternator
 Optional ROPS with set
- Optional ROPS with seat belts

*This vehicle is also available as ARGO 8x8 750 HDi EU featuring road approval in Europe. Comes with a front hitch mount.

For all vehicle configurations, rubber tracks are available for better traction in soft terrain or snow.

Single entry step

79 in

2005 mn

119 in. 3020 mn

30-1/2 in.

43 in.

1090 mi

25" (635 mm) ARGO

desian

tires with proprietary tread

Convenience Group

> Handlebar steering Hydraulic brakes

Spacious

design



Full skid plate for

lower body protection



This 8-wheel drive amphibious off-road vehicle is powered by a 4-stroke OHV V-Twin liquid cooled 748cc, 30 hp (22 kW) Kohler Aegis LH 775 engine with electronic fuel injection. It has a load capacity of up to 1,150 lb. (522 kg) on land or 1,000 lb. (454 kg) on water, can transport 6 passengers on land, 4 on water and features a towing capacity of 1,800 lb. (816 kg).

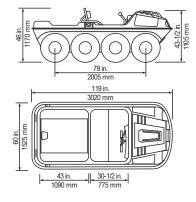
Overview

Great multipurpose vehicle for hunting, personal utility use and commercial applications. The large 25" (635 mm) wheels will take a full load over rocks and stumps with ease while providing extra stability and floatation in water. The powerful 30 hp (22 kW) liquid cooled engine will pull even the heaviest game out of the bush, or carry equipment and gear. The engine starts at the turn of the key, even on the coldest morning, thanks to the electronic fuel injection.

Features

- Electronic Fuel Injection provides:
- Better fuel economy
- Reliable cold weather starting
- Improved high altitude performanceOn-board diagnostics
- · Large rear cargo capacity
- · Long wheel base for better ride comfort over rough terrain
- Large triple-sealed outer axle bearings
- Front and rear bearing extensions
- · 8-wheel traction with low centre of gravity for extra stability
- Proven, state-of-the-art automatic continuously variable transmission with high and low range forward and reverse
- Optional high torque transmission for extreme terrain performance
- Electronic ignition
- · Self-adjusting hydraulic brakes with vented discs
- · Low emissions

NEW Ride friendly seats, USB Power Outlet, Entry Step



ARGO Limited Warranty

One year for vehicles and 3 years for Kohler engines. Extended warranty plans available. Visit www.ARGOxtv.com/warranty for details. 25" (635 mm) ARGO tires with proprietary tread design shown with optional rubber tracks



This 8-wheel drive amphibious off-road vehicle is powered by a 4-stroke OHV V-Twin liquid cooled 674cc, 24 hp (17 kW) Kohler Aegis LH 690 engine. It has a load capacity of up to 1,150 lb. (522 kg) on land or 1,000 lb. (454 kg) on water, can transport 6 passengers on land, 4 on water and features a towing capacity of 1,800 lb. (816 kg).

Overview

The quiet and smooth liquid cooled engine in combination with the efficient ADMIRAL steering transmission make this machine a joy to drive. It is easy to control running at top speed on a gravel road yet it can haul big loads through extreme terrain and water.

Features

- Innovative triple-differential ADMIRAL transmission
- with independent steering brakes
- · Increased steering efficiency for greater and more constant power to the wheels
- · Optional high torque transmission for extreme terrain performance
- · Optional suspension seats
- Large rear cargo capacity
- · Long wheel base for increased ride comfort over rough terrain
- · Large triple-sealed outer axle bearings
- Front and rear bearing extensions
- · 8-wheel traction with low centre of gravity for extra stability
- Electronic ignition
- · Self-adjusting hydraulic brakes with vented discs
- Low emissions

NEW Ride friendly seats, USB Power Outlet, Entry Step

*This vehicle is also available as ARGO 8x8 700 HD EU featuring road approval in Europe.

For all vehicle configurations, rubber tracks are available for better traction in soft terrain or snow.

Appearance and specifications subject to change without notice. Vehicles shown with optional accessories. See specification page and ARGOxtv.com for more details

Full skid plate for lower body protection

Optional

Convertible Top



This 8-wheel drive amphibious off-road vehicle is powered by a 4-stroke OHV V-Twin air cooled 747cc, 23 hp (17 kW) Kohler Command Pro engine with electronic fuel injection. It has a load capacity of up to 1,000 lb. (454 kg) on land or 900 lb. (408 kg) on water, can transport 6 passengers on land, 4 on water and features a towing capacity of 1,400 lb. (635 kg).

Overview

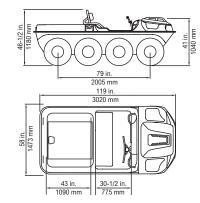
The most affordable ARGO 8x8 vehicle features great performance in difficult terrain and has excellent water crossing capabilities. Great load carrying capacity and powerful towing capabilities at an attractive price.

Features

- Electronic Fuel Injection provides:
 - Better fuel economy Improved high altitude performance
 - On-board diagnostics Reliable cold weather starting
- · Large rear cargo capacity
- Long wheel base for smooth ride comfort over rough terrain
- Large triple-sealed outer axle bearings
- Front bearing extensions
- 8-wheel traction with low centre of gravity for extra stability
- Electronic ignition
- Proven, state-of-the-art automatic continuously variable transmission with high and low range forward and reverse
- Self-adjusting hydraulic brakes with vented discs
- Low emissions

NEW Ride friendly seats, USB Power Outlet, Entry Step







Spacious design



When equipped with tracks, XT models are not fully amphibious, however water crossing is possible with a fording depth of 26" (660 mm).



These 8-wheel drive amphibious off-road vehicles feature Kohler diesel or EFI engines plus ODG patented, triple differential, ADMIRAL transmissions. The main chassis of these vehicles has been engineered using field-proven technology, allowing for increased payloads and greater durability.

For complete information on the ARGO 8x8 XT Models visit our Web site at: www.ARGOxtv.com/catalog/XT-models

ENVIRONMENTAL IMPACT: From the unique tread pattern of the tires to the low ground pressure, every ARGO model is designed to minimize its environmental footprint.

For all vehicle configurations, rubber tracks are available for better traction in soft terrain or snow.

tread lightly!

ON LAND AND WATER

Appearance and specifications subject to change without notice. Vehicles shown with optional accessories. See specification page and ARGOxtv.com for more details.

EXTREME TERRAIN VEHICLE SOLUTIONS . PERSONAL UTILITY VEHICLES



This 6-wheel drive amphibious off-road vehicle is powered by a 4 stroke OHV V-Twin air cooled 747cc, 23 hp (17.2 kW) Kohler Command Pro engine. It has a load capacity of up to 700 lb. (318 kg) on land or 500 lb. (227 kg) on water, can transport 4 passengers on land, 2 on water and features a towing capacity of 1,400 lb. (635 kg). Rear seat weight restriction of 140 lb. (64 kg)applies.

Overview

Powerful top-of-the-line ARGO 6x6 extreme terrain vehicle for challenging terrain, deep mud, flooded areas and snow. For even better performance rubber tracks are available. State-of-the-art triple differential steering transmission provides a smooth ride, easy turns and quick response to overcome obstacles when it counts. Best in category towing capacity allows you to transport all the gear you need.

Features

- Innovative triple-differential ADMIRAL transmission
 with independent steering brakes
- Increased steering efficiency for greater and more constant power to the wheels
- Large triple-sealed outer axle bearings
- Front and rear bearing extensions
- Full skid plate for lower body protection
- 6-wheel traction with low centre of gravity for extra stability
- Electronic ignition and back-up recoil starter
- Self-adjusting hydraulic
- brakes with vented discs
- Low emissions

NEW Ride friendly seats, USB Power Outlet, Entry Step



This 6-wheel drive amphibious off-road vehicle is powered by a 4-stroke OHV V-Twin air cooled 694cc, 19hp (14.2 kW) or 747cc, 23 hp (17.2 kW) Kholer Command Pro engine. It has a load capacity of up to 700 lb. (318 kg) on land or 500 lb. (227 kg) on water, can transport 4 passengers on land, 2 on water and features a towing capacity of 1,400 lb. (635 kg). Rear seat weight restriction of 140 lb. (64 kg) applies.

Overview

Our most affordable 6x6 vehicle features great performance in difficult terrain and water crossing capabilities. Ideal for fishing, hunting and family fun. Seats up to 4 passengers. The ARGO 6x6 Frontier EFI is our best value extreme terrain vehicle.

Features


- · 6-wheel traction with low center of gravity for extra stability
- Proven, state-of-the-art automatic continuously variable
- transmission with high and low range forward and reverse • Electronic ignition and back-up recoil starter
- · Self-adjusting hydraulic brakes with vented discs
- Low emissions



Ride friendly seats, USB Power Outlet, Entry Step

ARGO 6X6 FRONTIER EFI shown with optional roll bar, roll bar lights and chrome paint steel parts.

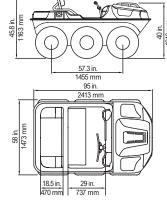
For all vehicle configurations, rubber tracks are available for better traction in soft terrain or snow.





Convenience Group

Handlebar steering





Tracks add greater maneuverability in difficult and varied terrain. www.ARGOxtv.com/catalog/tracks



Maximize the utilization of your ARGO with a snow plow and trailer.



For greater speed on water add an outboard bracket and up to 9.9 hp motor.



A bedliner will protect your ARGO and facilitate transportation of equipment and tools.



Universal Mounting System for quick connect installation of power packs, tanks and other industrial equipment.

ACCESSORIES		6 X 6		8 X 8				
		FRONTIER EFI	750 HDi	FRONTIER EFI	700 HD	750 EFI 750 HDi	750 HDi SE	
COMFORT								
Convertible Top		649-51	649-51	849-51	849-40	849-40	849-40	
Convertible Half-Top		N/A	N/A	N/A	849-45	849-45	849-45	
Heater		N/A	N/A	N/A	848-170	848-170	848-170	
Rear Bench Seat		N/A	N/A	849-80	849-80	849-80	849-80	
Suspension Seats		N/A	N/A	N/A	*	*	Included	
Windshield		648-79	648-79	648-79	848-171	848-171	848-171	
Windshield Wiper		648-91	648-91	648-91	648-91	648-91	648-91	
CONVENIENCE								
Alternator	N/A	N/A	N/A	850-54	850-54	Included		
	1 hour interval	850-213HD6-1	850-213HD6-1	N/A	850-213HD8-1	850-213HD8-1	850-213HD8-1	
Auto Chain Lubrication System	15 min. interval	850-213HD6	850-213HD6	N/A	850-213HD8	850-213HD8	850-213HD8	
Cargo Tie Down Rings		614-06	614-06	614-06	614-06	614-06	614-06	
Entry Step		848-240	848-240	848-173	848-173	848-173	Included	
Gas Can Holder		867-01	867-01	867-01	867-01	867-01	867-01	
Gun Rack (Sure Grip)		848-200	848-200	848-200	848-200	848-200	848-200	
Handrails		639-26	639-26	839-35	839-30	839-30	839-30	
Handralls Helicopter Lift Kit**		865-00	865-00	865-00	865-00	865-00	865-00	
•		622-107	622-107	622-108	622-108	622-108	Included	
Mounting Assembly (Brushguard/Winch)		617-09	617-09	617-10	617-10	617-10	617-10	
Outboard Motor Bracket		622-143	622-143	622-142	622-142	622-142	622-142SE	
Power Winch								
Receiver Winch (Wiring & Rear Hitch)		622-96	622-96	622-96	622-96 622-137	622-96 622-137	622-96 622-137	
Remote Control (Winch)		622-137 657-21***	622-137	622-137				
Snow Plow Kit			657-21	657-21	657-21	657-21	657-21	
Tire Holder		868-01	868-01	868-01	868-01	868-01	868-01	
Tow Hook		642-00 642-00 642-00 642-00 Included						
Trailer		CONTACT RETAILER FOR OPTIONS						
Universal Mounting System		N/A	N/A	959-10	959-10	959-10	959-10	
Utility Bracket		821-25	821-25	821-25	821-25	821-25	N/A	
Utility Rack		821-35	821-35	821-35	821-35	821-35	N/A	
Utility Storage Pouch		621-35	621-35	621-35	621-35	621-35	621-35	
PROTECTION	1			1	1	1		
Battery Shut Off		850-242	850-242	850-242	850-242	850-242	850-242	
Bilge Pump		638-40	638-40	638-40	638-40	638-40	638-40	
Brake Cooling Fan		602-75	N/A	602-75	864-01	864-01	864-01	
Brake / Tail Lights		624-10	624-26	624-10	624-26	624-26	Included	
Brushguard		642-50	642-50	642-50	642-49	642-49	Included	
Brushguard for ROPS		642-80	642-80	642-80	642-80	642-80	N/A	
Cargo Bedliner		N/A	N/A	866-01	866-01	866-01	N/A	
Debris Screen		N/A	N/A	N/A	848-195	848-195	848-195	
Fog Lights		648-92	648-92	648-92	648-92	648-92	648-92	
Hood Fan		602-75	602-75	602-75	602-71	602-71	602-71	
Mudflap		N/A	N/A	625-10	625-10	625-10	625-10	
Reverse Back-up Alarm Kit		850-99	850-99	850-99	850-99	850-99	850-99	
Roll Bar		648-15	648-15	N/A	N/A	N/A	N/A	
Roll Bar Lights		648-90	648-90	N/A	N/A	N/A	N/A	
Roof		N/A	N/A	863-26	863-26	863-26	863-26	
ROPS c/w 2 Seat Belts		648-47	648-47	849-90-2	849-90-2	849-90-2	N/A	
ROPS & Rear Bench Seat		N/A	N/A	849-90-4	849-90-4	849-90-4	N/A	
Skid Plate		663-12	Included	863-13	Included	Included	Included	
Storage Cover		621-21	621-21	821-40	821-40	821-40	821-40	
TRACKS								
18" (457 mm) Rubber Tracks		625-50	625-50	825-50-1	825-50-1	825-50-1	825-50-1	
13" (330 mm) Standard Tracks**	***	615-43	615-43	815-42K	815-42K	815-42K	815-42K	
18" (457 mm) Super Tracks****		625-43	625-43	825-42K	825-42K	825-42K	825-42K	
Super Track Ice Cleats		625-20	625-20	825-20	825-20	825-20	825-20	
Rubber Track Ice Cleats		N/A	N/A	825-21	825-21	825-21	825-20	
Number Hack ICE Cleats		13/74	11//4	020=21	020=21	020=21	023-21	

* Factory Installed Option. **Requires 25" Tires. *** Requires Front Bearing Extensions. ****Standard and Super Tracks require the use of ARGO AT189 24x10.00-8NHS Tires.

EXTREME TERRAIN VEHICLE SOLUTIONS . PERSONAL UTILITY VEHICLES

COMFORT



Beadlock System

Provides increased suspension for a smoother, more comfortable ride over rough terrain. Allows users to operate with tire pressure as low as 1 psi. Only available as a build option.



Convertible Top

Protects occupants from the weather. Has removable side and rear doors and stores folded down with boot cover. Requires fold-down windshield. (Optional roll bar light cannot be used with full convertible top).



Convertible Half-Top

Protects operator and side passenger from the elements. Removable side and rear doors allow easy access to the rear cargo compartment area. Requires fold-down windshield.



Suspension Seats 3-way adjustable suspension seats

for increased ride comfort.



Windshield

Scratch-resistant acrylic in an aluminum frame, features mounting hole for the optional windshield wiper accessory.

Windshield Wiper

Complete with everything needed to assemble and fit to your ARGO windshield. Wiper motor mounts quickly and easily, requiring no drilling on newer style predrilled windshields.

CONVENIENCE

Auto Chain Lubrication System (Not shown) Increases chain life and reduces maintenance requirements. Available in one hour (standard) or fifteen minute (heavy duty) intervals.

Cargo Tie-Down Rings

(Not shown) Six rings mount around the rear compartment (four rings for 6x6 models).



Entry Step Provides easier entry into the vehicle Four different mounting locations.

Please refer to page 10 for a complete overview of accessories.



Adjustable gas can holder mounted at the rear of the vehicle.



Gun Rack (Sure Grip) Provides convenient and safe storage. Absorbs the shock of rough terrain and keeps your sights accurate.



Tubular steel rails mount around the body, providing hand-hold points for rear passengers.



Axle mounted at 4 corners, quick

release point for helicopter sling connection.



Outboard Motor Bracket This one-piece bracket mounts at the bumper and onto the trailer hitch bracket. Mounting location is slightly off-center and accepts an outboard motor of up to 9.9 hp for increased propulsion in water.



WARN Power Winch

For vehicle recovery or to raise and lower plow blade. 3,500 lb. (1,588 kg) capacity, reversing with free wheeling out, 40' (12 m) cable with 30' (9 m) nylon strap. Safety switch disables winch unless ignition is on.



Rear Receiver Winch Accessory Mounts into the 8x8 trailer hitch receiver, extending the versatility of your winch. Includes instructions and wire harness for installation.

Wireless Winch Remote Control Wireless and compact, this unit can control remote use of winch from a location of up to 50° (15.24 m) for added convenience and versatility.

For information on ARGO 8x8 XTD & XTI accessories visit www.ARGOxtv.com/catalog/XT-models.



81" (2 m) wide steel blade features multi-angle positions. Attaches to front bearing extension housings. A snowplow will maximize the utilization of your ARGO. Note: Requires power winch.



Tire Holder Easy to install. Convenient spare tire holder mounts to rear of vehicle.



Easy to install. Allows winch cables or towing straps to be attached to your ARGO.



Trailers (Amphibious) 4-wheel 600 lb. (272kg) load capacity. 8-wheel 1,400 lb. (635kg) load capacity. Complete with 24" (610 mm) or 25" (635 mm) tires. Contact Retailer for more information.

Universal Mounting System

(Not shown) Quick change, up to 750 lb. (340 kg) capacity, universal mount. Bolts directly to main chassis offering a secure structure for third party equipment.



Utility Bracket

Two "rugged gear" utility hooks and barrel holder. Safely secures objects such as shovels, fishing rods, paddles, etc. to the outside or inside of your ARGO.



Two formed flatbar brackets, four "rugged gear" utility hooks, and mounting hardware. Allows two rifles or shotguns to be carried on the inside of your ARGO.



Utility Storage Pouch Dome snaps attach to backrest for convenient storage space. Ideal for keeping first aid kits, tools, electronics and other items safe, clean and easily accessible.

PROTECTION

Battery Shut-Off

(Not shown) Positive battery cable interrupt located under the driver seat. Disconnects battery to prevent accidental battery drain.

Bedliner

(Photo on page 10) Protect your cargo storage space. Simple installation, removable and easy to clean.



Bilge Pump

Highly recommended for amphibious use of any ARGO. Operated by a dash mounted switch, the pump quickly removes water from the lower body.

Brake Cooling Fan (Not shown) 105 CFM fan directing cool air to the service brakes.



Brake/Tail Lights Complete wire harness and all necessary mounting hardware.



Brushquard

Installation of mounting assembly or power winch is required. The 8x8 700HD/750HDi Brushguard features an integrated tow hook and mounting tabs for fog light kit.

Brushguard for ROPS (Not shown) Principally designed to be installed with the ROPS.

Fog Lights (Not shown) Provides added illumination in poor visibility due to rain, fog, dust or snow.

Hood Fan (Not shown) Extracts hot air from engine compart-

ment (in extreme heat conditions). Mudflaps (Not shown)

Deflects snow and mud. Stay dry and clean when navigating through challenging terrain. Easy to install.



Rollover Protective Structure (ROPS) Powder-coated tubular steel frame provides rollover protection and seat belts for driver and front seat passenger.



Provides shelter from the elements. Requires ROPS.

ROPS & Rear Bench Seat (Not shown) Protects driver, front seat passenger, and two rear passengers. Includes rear bench and four seat belts.



Protects driver and passenger. Comes with two seat belts and fits all 6x6 models. (Reduces seating capacity to 2).

Roll Bar Lights

2 rubber mounted, shock resistant 3"x5" (76 mm x 127 mm) weatherproof lamps, easily installed on your existing roll bar.



Skid Plate

Formed from black high-density polyethylene, the skid plate protects the lower body from rocks and debris.



Storage Protective Covers Fits all production models without roll bar or ROPS.

TRACKS



Rubber Tracks

18" (457 mm) width provides optimum floatation and minimal ground pressure. Exceptional traction. Lightweight, durable construction and low rolling resistance ensures smooth, quiet operation in difficult terrain conditions.

HD Rubber Tracks (Not shown. Centaur and XT models only) These tracks feature UHMW-PE guides, aluminum backing washers, and HD hinge lacing.



Standard Tracks

Super Tracks

13" (330 mm) wide thermoplastic rubber segments go over 24" (610 mm) ARGO tires, reducing ground pressure for travel over snow or flooded areas.

18" (457 mm) wide thermoplastic rub-

ber segments go over 24" (610 mm)

ARGO tires, to provide optimum

Ice Cleats for Tracks (Not shown)

Steel cleats increase traction on ice

ARGO: Personal Utility Vehicles 11

floatation over deep snow.

and hard-packed snow.

THE MOST VERSATILE OFF-ROAD VEHICLES IN THE WORLD

Vehicle			6 X 6 FRONTIER EFI	6 X 6 750 HDi	8 X 8 FRONTIER EFI	8 X 8 700 HD	8 X 8 750 EFI	8 X 8 750 HDi	8 X 8 750 HDi SE	8 X 8 XTI	
Engine				Kohler Command Pro		Kohler Aegis LH 690 Kohler Aegis LH 775					
Engine W	/arranty					3 yı					
Туре		4 cycle OHV V-Twin				asoline engine, electronic ignition, full pressure lubrication and oil filter					
Horsepower 19 or 23 ¹⁰ 23			3	24 30							
Displacement 694cc			694cc or 747cc 10	74	7cc	674cc 748cc					
Cooling				Air Cooled Liquid Cooled							
Starting				Electric							
Brakes	s Hydraulic							1			
Steering		One-piece, ergonomic handlebar							Multi-position, one-piece, ergonomic handlebar		
			Steering control features hand brake. For safety and ease of handling, the ARGO steering transmission provides continuous torque to all axles.								
Controls			Right-hand twist grip throttle. Light switch and ignition switch. (8x8 700HD also features a dash-mounted choke control)								
Clutch Belt-driven, Continuously Variable Transmission (CVT) maximizes engine po						ower to the transmission					
Transmiss			Planetary ⁹	ADMIRAL ⁸	Planetary ⁹	ADMIRAL ⁸	Planetary ⁹		ADMIRAL ⁸		
Drive Sys	tem		Roller chains drive machined sprockets that are spline-fit onto 1 ¹ /4" diameter axles and are protected with triple-sealed greaseable bearings.								
Frame			Formed steel channel construction, welded for high strength and durability. Polyester powder-coated for lasting protection.								
Body			Vacuum formed High Molecular Weight Polyethylene								
Full Skid Plate			Optional	Standard	Optional		4.450	Standard	4.000 # (45.41) + + +	4 500 11 (000 1) (1 1	
Load	On Land		700 lb. (318 kg) total ²		1,000 lb. (454 kg) total	1,150 lb. (522 kg) total 1,000 lb. (454 kg) total				1,500 lb. (680 kg) total	
Capacity ¹		mpartment	140 lb. (64 kg) max. 500 lb. (227 kg) total		000 lb (400 br) total					4.000 lb (45.4 ba) total	
On Water		ſ	1,200 lb. (544 kg)	1,400 lb.	900 lb. (408 kg) total	1,000 lb. (454 kg) total 850 lb. (386 kg) total 1,800 lb. (816 kg)				1,000 lb. (454 kg) total 2,000 lb. (907 kg)	
	Towing Capacity ³ Seating Capacity ⁴ On Land On Water		. (0)		(055 Kg)		6 persons	(010 Kg)		2 persons - 4 optional	
			4 persons 2 persons				2 persons - 4 optional				
Fuel Capa						See-through polyethylene	9.5 U.S. gal. (36 litres) 8-10 hrs. operation ⁵				
Speed ⁶	On Land		22 mph (35 km per hour) (30		19 mph (30 km per hour)	20 mph (32 km per hour)				17 mph (27 km per hour)	
	On Water	r ⁷				3 mph (5 km per hour)					
Shipping	Weight		880 lb. (399 kg)	950 lb. (431 kg)	1,090 lb. (494 kg)	1,250 lb.	(567 kg)	1,260 lb. (572 kg)	1,410 lb. (640 kg)	1,600 lb. (726 kg)	
Dimensio	ins	(inch)	95 x 58	3 x 45.8	119 x 58 x 46.5		119 x	60 x 46		114 x 65 x 49	
(L X W X	H)	(mm)	2,413 x 1,4	173 x 1,163	3,020 x 1,473 x 1,180	3,020 x 1,525 x 1,170 2,				2,896 x 1,651 x 1,245	
Axle Bearing			Front - Optional				Front - Standard				
Extension	าร		Rear - Optional	Rear - Standard	Rear - Optional			Rear - Standard			
Instrumentation		LCD Digital Gauge Cluster: Speedometer, Odometer, Voltmeter, Hour Meter, Tachometer, Low Oil Pressure and Parking Brake Reminder Lights (ARGO 8x8 FRONTIER EFI also features a Check Engine Light)			LCD Digital Gauge C Engine Coolant Te (ARGO 8x8	Analog Gauge Cluster (see Web site for details)					
Tires		ARGO AT189 24x10.00-8NHS			ARG0 AT189 25x12.00-9 NHS						
Ground Pressure			1.7 psi (13.5 kPa) using tires 0.67 psi (4.6 kPa) using tracks								
Ground C	learance	Tires	9.5" (24	,	9" (230 mm)		9.5" (2-	/		9" (230 mm)	
		Tracks	10.5" (2	65 mm)	10" (255 mm)	10.5" (265 mm)		11" (279 mm)		10" (255 mm)	
Operating	g Condition	ns			All w	veather, all terrain, -40°F	to +104°F (-40°C to +4	O°C)			

MOSSY OAK

Safety! tread lightly!

ON LAND AND WATER

...always in Season!

AVAILABLE ARGO COLORS *Colors in this brochure

are reproduced with great care, but may vary slightly from actual ARGO vehicle colors.

ARGO 8x8 XTI is only available in Tundra, Yellow, Red, Black and INFINITY Camo™.



Appearance and specifications subject to change without notice.



220 Bergey Court, New Hamburg ON, Canada N3A 2J5 Toll Free: **1-877-274-6288** Tel: (519) 662-4000 Fax: (519) 662-2421 www.ARGOxtv.com

- 1 Capacity includes occupants, cargo, outboard motor and fuel, and installed accessories.
- Max. outboard motor size 7.4 kW (9.9 hp).
- 2 Total payload is 700 lb. (318 kg) with max. 140 lb. (64 kg) allocated to rear compartment.
- 3 Towing capacity is approximate and depends on type of surface, load on vehicle as well as incline. Max Hitch Tongue Load (when equipped with hitch) 100 lb. (45 kg) for all models
- 4 Subject to rear compartment load capacity limitations.
- 5 Fuel consumption depends on load and operating conditions.
- 6 All speeds are approximate and depend on conditions.
- 7 Always wear approved Personal Floatation Device (PFD) when operating in water or on ice.
- 8 ADMIRAL triple differential steering transmission with dedicated Hi and Low selector; Forward, Neutral, Reverse
- Planetary differential transmission with High and Low range; Forward, Neutral, Reverse.
- 10 Dependent on engine selection.

Some vehicle applications shown are for demonstration purposes, originating from third parties and not available from ARGO. In all cases vehicle load limits have been considered. For safety, always wear approved heimets and eye protection. When operating in water, always wear approved Personal Floatation Devices. Always remain seated while in the ARGO. When equipped with tracks, XT models are not fully amphibious, however water crossing is possible with a fording depth of 26" (660 mm), 678-061 • Printed in Canada 8/2015





